
Finance Report, 1953 - Utilities and Services

Image 1 r04a05-25-000-0108 Contents Index About



#### Names:

Beoadway, John O. Brown, William A. Bryant, Hall Blake Eslick, R. L.

**Places:** 

Huntsville, AL

**Types:** 

cover

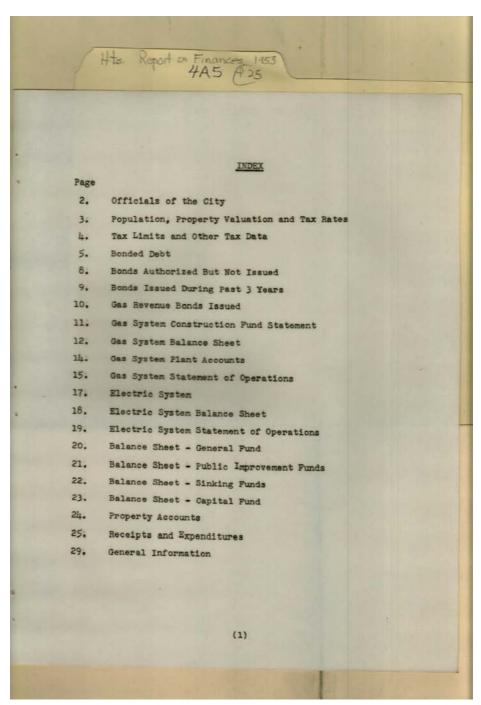
**Dates:** 

1953

Goodson, Houston Howard, C. D., Sr. Huntsville, City of Financial Report Loftin, Gordon Mitchell, J. E., Jr. Payne, N. M. Price, W. J. Rodenhauser, John Searcy, R. B., Mayor Thornton, Vance J. Walker, Jimmy

Finance Report, 1953 - Utilities and Services

Image 2 r04a05-25-000-0109 <u>Contents</u> <u>Index</u> <u>About</u>



#### Names:

Huntsville, City of Financial Report

#### **Places:**

Huntsville, AL

#### **Types:**

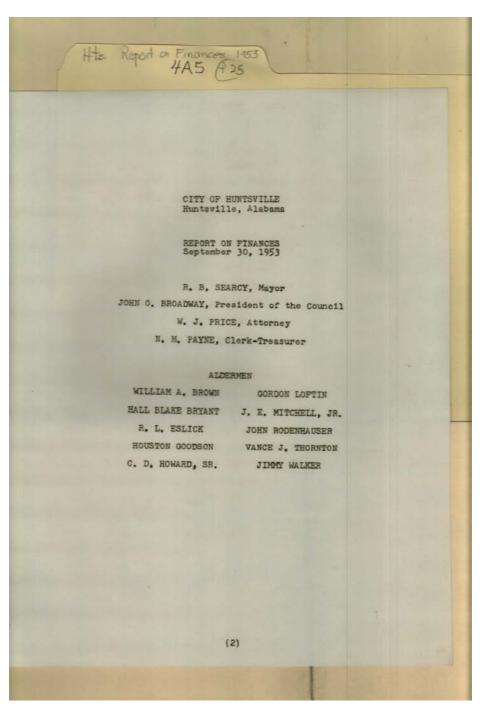
index

#### **Dates:**

1953

Finance Report, 1953 - Utilities and Services

Image 3 r04a05-25-000-0110 <u>Contents</u> <u>Index</u> <u>About</u>



#### Names:

Brown, William A. Bryant, Hall Blake Eslick, R. L. Goodson, Houston

Places:

Huntsville, AL

**Types:** 

report

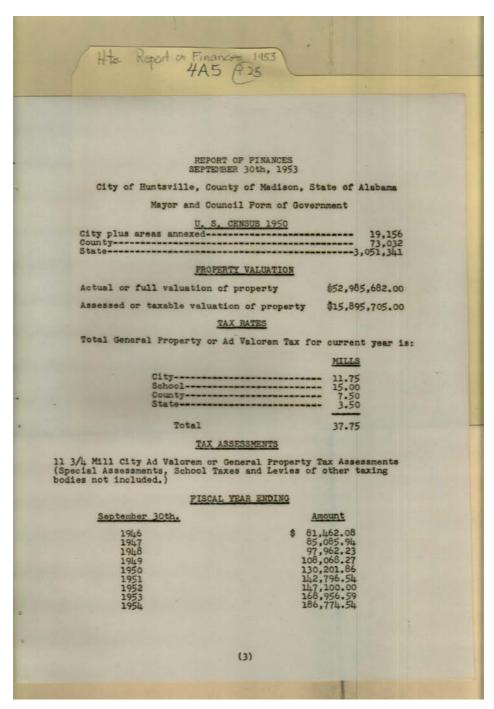
**Dates:** 

Sept 30, 1953

Howard, C. D., Sr. Huntsville, City of Financial Report Loftin, Gordon Mitchell, J. E., Jr. Payne, N. M. Price, W. J. Rodenhauser, John Searcy, R. B., Mayor Thornton, Vance J. Walker, Jimmy

Finance Report, 1953 - Utilities and Services

Image 4 r04a05-25-000-0111 <u>Contents Index About</u>



#### Names:

Huntsville, City of Financial Report

#### Places:

Huntsville, AL

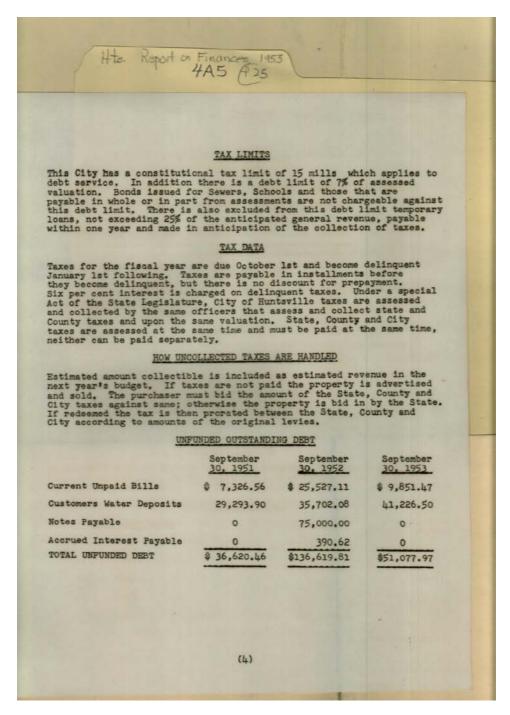
#### **Types:**

report

#### **Dates:**

Finance Report, 1953 - Utilities and Services

Image 5 r04a05-25-000-0112 <u>Contents Index About</u>



#### Names:

Huntsville, City of Taxes

#### Places:

Huntsville, AL

#### **Types:**

report

#### **Dates:**

Finance Report, 1953 - Utilities and Services

Image 6 r04a05-25-000-0113 <u>Contents Index About</u>

| Hts. Report                           | 4A5        | P 25                        |                           |                  |
|---------------------------------------|------------|-----------------------------|---------------------------|------------------|
| (EXCLUSIVE OF SAND SPECIAL            |            |                             |                           | DS               |
| Description<br>School Refunding Bonds |            | Date of<br>Maturity<br>1954 | Interest<br>Rate<br>1.50% | * 2,000.00       |
| Public Improvement<br>Refunding Bonds | 1944       | 1954                        | 1.50%                     | 12,000.00        |
| Refunding Bonds                       | 1938       | 1954-1968                   | 4.50%                     | 321,000.00       |
| General Refunding Bonds               | 1939       | 1957-1969                   | 4.00%                     | 115,000.00       |
| General Refunding Bonds               | 1945       | 1955                        | 1.75%                     | 55,000.00        |
| School Refunding Bonds                | 1945       | 1955                        | 1.75%                     | 25,000.00        |
| Public Improvement<br>Refunding Bonds | 1945       | 1955                        | 1.75%                     | 52,000.00        |
| Public Improvement<br>Refunding Bonds | 1939       | 1953-1966                   | 3.50%                     | 61,000.00        |
| School Bonds                          | 1927       | 1957                        | 5.00%                     | 54,000.00        |
| School Bonds                          | 1937       | 1953-1962                   | 4.75%                     | 30,000.00        |
| School Bonds                          | 1925       | 1955                        | 5.00%                     | 99,000.00        |
| Public Improvement<br>Refunding Bonds | 1939       | 1954-1967                   | 4.00%                     | 269,000.00       |
| Public Improvement<br>Refunding Bonds | 1939       | 1954-1967                   | 4.00%                     | 123,000.00       |
| Public Improvement Bonds              | 1952       | 1954-1962                   | 2.00%                     | 63,000.00        |
| Public Improvement Bonds              | 1952       | 1954-1962                   | 2.00%                     | 36,000.00        |
| Public Improvement Bonds              | 1953       | 1954-1963                   |                           | 120,000.00       |
| Total Bonds Outstanding               |            |                             |                           | \$1,437,000.00   |
| Less:<br>Sinking Fund Assets          |            |                             |                           | \$ 486,048.51    |
| Public Improvement P                  | und Assets |                             |                           | 221,801.07       |
| Capital Fund Assets                   |            |                             |                           | 19,937.50        |
| Total Provisions for                  |            |                             |                           | \$ 727,787.08    |
| Amount to be raised by fu             | ture taxat | tion to pay                 | bonded de                 | bt \$ 709,212.92 |
|                                       | 10         | 5)                          |                           |                  |

#### Names:

Huntsville, City of Bonded Debt

#### **Places:**

Huntsville, AL

### **Types:**

report

#### **Dates:**

Finance Report, 1953 - Utilities and Services

Image 7 r04a05-25-000-0114 Contents Index About

| ## GENERAL SERIAL BOND MATURITY SCHEDULE  Piscal   |
|--|
| 1954   |
| 1956 1957 3,000 1958 3,000 1958 3,000 1959 3,000 1960 3,000 1961 4,000 1962 1963 5,000 1964 1965 1966 1966 1966 1966 1967 1966 1967 1968 1969 TOTALS \$30,000 \$2,000 \$115,000 \$115,000 \$117,00 \$117,00 \$117,00 \$117,00 \$117,00 \$117,00 \$117,00 \$117,00 \$117,00   |
| 1958 3,000 - 3,000 3,000 1959 3,000 - 3,000 1960 3,000 - 2,000 1961 4,000 - 2,000 9,00 1963 5,000 - 4,000 4,000 1965 - 4,000 4,000 1966 - 30,000 30,000 1967 - 30,000 30,000 1968 - 30,000 30,000 1969 - 30,000 30,000 1969 - 30,000 \$115,000 \$1147,00  GENERAL TERM BOND MATURITY SCHEDULE  5% School Bonds dated 10-1-25 Maturity 10-1-55 \$ 99,00 13/4% General Refunding Bonds   |
| 1960 3,000 - 2,000 1961 4,000 2,000 2,000 1962 1963 5,000 4,000 4,000 1965 1966 - 4,000 4,000 1967 1966 - 30,000 30,00 30,00 1968 1969 - 30,000 \$115,000 \$1147,00 \$11 |
| 1963 5,000 4,000 4,000 4,000 4,000 1965 1965 1966 1967 1968 1967 1968 1969 1969 1969 1969 1969 1969 1969   |
| 1965 1966 1967 1968 1969 1969 TOTALS \$30,000 \$2,000 \$115,000 \$1147,00   GENERAL TERM BOND MATURITY SCHEDULE  5% School Bonds dated 10-1-25 Maturity 10-1-55 \$99,00  13/4% General Refunding Bonds   |
| 30,000   3   |
| #2,000 \$115,000 \$147,00    GENERAL TERM BOND MATURITY SCHEDULE   |
| 5% School Bonds dated 10-1-25 Maturity 10-1-55 \$ 99.00 5% School Bonds dated 5-1-27 Maturity 5-1-57 54.00 1 3/4% General Refunding Bonds  |
| 5% School Bonds dated 5-1-27 Maturity 5-1-57 54,0  |
| 1 3/4% General Refunding Bonds   |
|  |
| Dared 1-1-45   |
| 1 3/4% School Refunding Bonds Dated 1-1-45 Maturity 1-1-55 25,0  |
| Total General Bonds \$380,0  |
|  |
|  |
|  |
|  |
|  |

#### Names:

General Serial Bond Maturity Schedule

#### **Places:**

Huntsville, AL

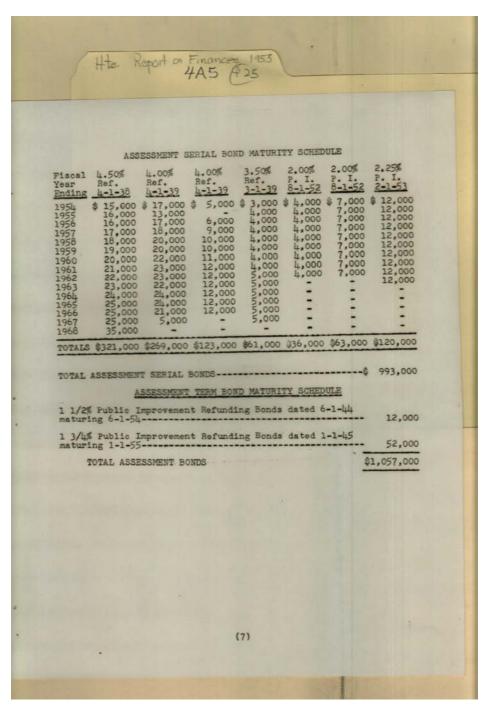
### **Types:**

report

#### **Dates:**

Finance Report, 1953 - Utilities and Services

Image 8 r04a05-25-000-0115 <u>Contents</u> <u>Index</u> <u>About</u>



#### Names:

General Serial Bond Maturity Schedule

#### **Places:**

Huntsville, AL

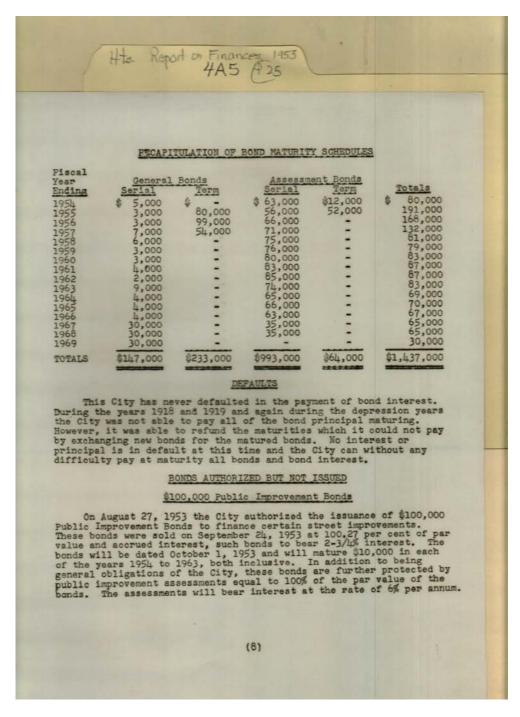
#### **Types:**

report

#### **Dates:**

Finance Report, 1953 - Utilities and Services

Image 9 r04a05-25-000-0116 <u>Contents</u> <u>Index</u> <u>About</u>



Names:

Recapitulation of Bond Maturity

Schedules

**Places:** 

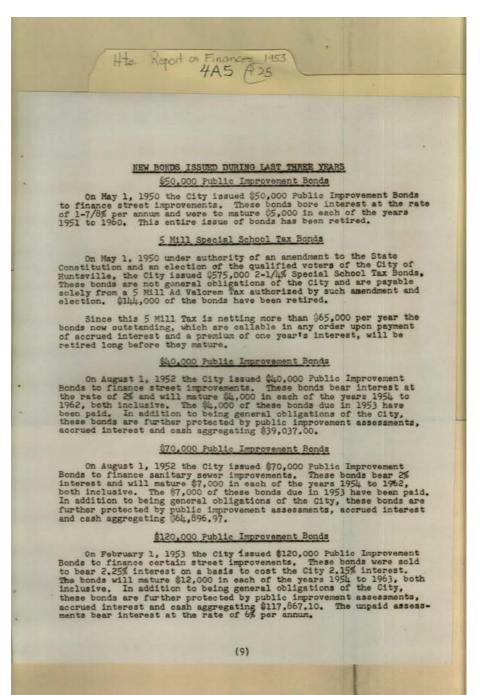
Huntsville, AL

**Types:** 

report

**Dates:** 

Image 10 r04a05-25-000-0117 <u>Contents Index About</u>



Names:

New Bonds Issued

Places:

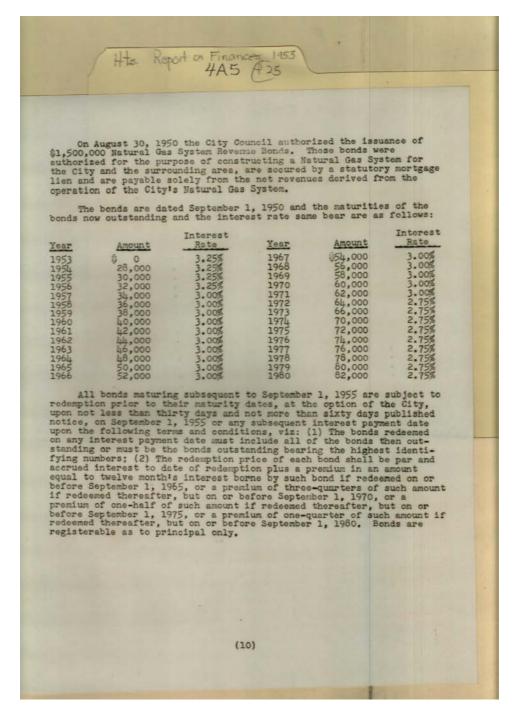
Huntsville, AL

Types:

report

**Dates:** 

Image 11 r04a05-25-000-0118 Contents Index About



#### Names:

Natural Gas System Revenue Bonds

#### Places:

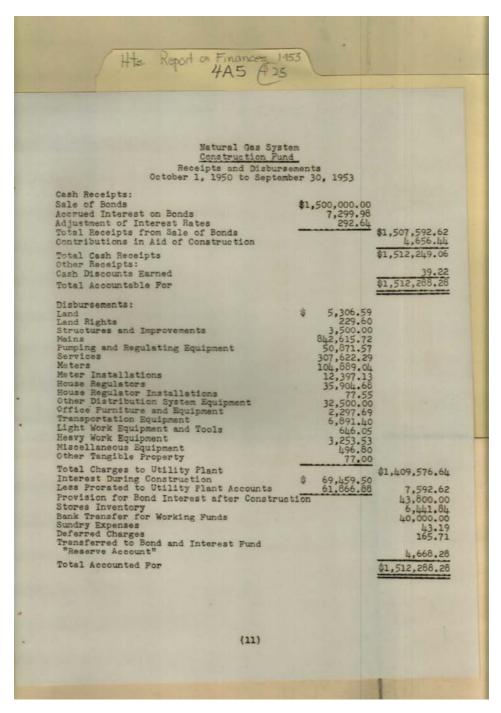
Huntsville, AL

#### **Types:**

report

#### **Dates:**

Image 12 r04a05-25-000-0119 <u>Contents</u> <u>Index</u> <u>About</u>



#### Names:

Natural Gas System Construction Fund

#### Places:

Huntsville, AL

#### **Types:**

report

#### **Dates:**

Image 13 r04a05-25-000-0120 Contents Index About

| Hts. Report on Fina 4AS  | 1453<br>A 25   |                |
|--|--|----------------|
| BALA!<br>Septem  | L GAS SYSTEM<br>NCE SHEET<br>Der 30, 1953  |                |
| Pixed Assets:<br>Utility Plant in Service  |  | \$1,547,719.88 |
| Cash in Henderson National Bank Revenue Fund Operation and Maintenance Fund Bond and Interest Redemption Fund (Current) Bond and Interest Redemption Fund (Reserve) Depreciation Fund Contingent Fund Revenue Reserve Fund | \$ 22,970.41<br>9,591.46<br>5,907.51<br>15,829.82<br>300.00<br>1,500.00<br>128,499.09 \$184,598. | 29             |
| Imprest Cash Fund  | 1,000.   | 00             |
| Cash in Birmingham Trust Nationa  Bond and Interest Redemption F Less Reserve for payment of Bo Interest  Temporary Cash Investments   | und \$5,372.50<br>nd 5,372.50 0  | 185,598.29     |
| City of Huntsville School Bond<br>Premium on Bonds Owned<br>Accrued Interest on Bonds Owne   | 502.   | 50             |
| Receivables:<br>Por Gas Sold:  |  |                |
| Billed<br>Accrued But Not Billed   | \$ 3,748.64<br>7,457.69<br>\$ 11,206.33  |                |
| Less Reserve For Uncollectible   | \$ 11,073.44   |                |
| Accounts   | 1,543.15 9,530.  | 29             |
| For Other Charges Less Reserve for Uncollectibl Accounts   | \$ 3,002.31<br>8 1,000.00 2,002.   | 31 11,532.60   |
| Inventories Stores Inventory Propone Gas Inventory   | \$ 7,740.<br>897.  |                |
| Deferred Charges - Insurance   |  | 3,491.74       |
| TOTAL ASSETS   |  | \$1,782,777.81 |
|  | (12)   |                |

#### Names:

Natural Gas Balance Sheet

#### **Places:**

Huntsville, AL

### **Types:**

report

#### **Dates:**

Finance Report, 1953 - Utilities and Services
Image 14 r04a05-25-000-0121 Contents Index About

| Hts. Report on Finance 4A5  | A 25   |                                       |                |
|---|--|---------------------------------------|----------------|
| BAIA1<br>Septemb  | L GAS SYSTEM<br>NOE SHEET<br>DOT 30, 1953<br>BILITIES                      |                                       | \$1,472,000.00 |
| Accounts Payable Customers Deposits Bond Interest Accrued Reserves  |  | \$ 17,985.37<br>31,272.29<br>3,574.17 |                |
| For Depreciation - Utility Plan<br>For Depreciation - Other Proper<br>For Contingencies   | t \$ 300.00<br>ty 7,049.21   | \$ 7,349.21<br>1,500.00               |                |
| Deferred Credits Contributions in Aid of Constru Cash Contributions Gifts of Mains, Service lines, etc. Deposits Forfeited Customers! Advances For Constru Surplus Reservations of Earnod Surplus Reserve for Payment of: Unaccrued Bond Interest Bonds Maturing Subsequent to Next Fiscal Year Bonds Maturing During Next Fiscal Year Unappropriated Earned Surplus Total Earned Surplus Total LIABILITIES | \$ 24,866.24<br>64,966.71<br>5,445.00<br>betion<br>\$ 5,872.92<br>9,956.90 | \$ 95,277.95<br>2,387.00              | 97,664.95      |
|   | (13)   |                                       |                |

#### Names:

Natural Gas Balance Sheet

#### **Places:**

Huntsville, AL

### **Types:**

report

#### **Dates:**

Finance Report, 1953 - Utilities and Services

Image 15 r04a05-25-000-0122 <u>Contents Index About</u>

| Hts. Report or Finances, 1953<br>4A5 A25  | 10             |
|---|----------------|
| CITY OF HUNTSVILLE NATURAL GAS SYSTEM UTILITY PLANT IN SERVICE Soptember 30, 1953 |                |
| tems  | Amount         |
| and   | \$ 8,046.38    |
| Land Rights   | 229.60         |
| Structures and Improvements   | 3,500.00       |
| Mains   | 907,935.77     |
| Pumping and Regulating Equipment  | 51,247.36      |
| Services  | 350,643.20     |
| Meters  | 115,592,17     |
| Meter Installations   | 13,670.91      |
| House Regulators  | 42,614.18      |
| House Regulator Installations   | 80.39          |
| Other Distribution System Equipment   | 32,500.00      |
| Office Purniture and Equipment  | 2,584.44       |
| Transportation Equipment  | 9,236.45       |
| Light Work Equipment and Tools  | 787.97         |
| Heavy Work Equipment  | 8,477.26       |
| Miscellaneous Equipment   | 496.80         |
| Other Tangible Property TOTAL   | \$1,547,719.88 |
|   |                |
| (14)  |                |

#### Names:

Natural Gas System Utility Plant

#### **Places:**

Huntsville, AL

### **Types:**

report

#### **Dates:**

Finance Report, 1953 - Utilities and Services

Image 16 r04a05-25-000-0123 <u>Contents</u> <u>Index</u> <u>About</u>

| Gas Sales Equipment Rentals Reconnection Charges Inspection Charges Sundry Revenue Total Operating Revenues OPERATING REVENUE DEDUCTIONS: Natural Gas Purchased Operating Expenses Depreciation Total Operating Revenue OTHER INCOME: Cash Discounts Earned Penalties on Delinquent Accounts Interest on Securities Owned Other Interest Revenues Other Income Gross Income INCOME DEDUCTIONS: Payments to General Fund Bond Interest Coupon Expense  U397,776.27 2,686.45 22,000 3,936.00 6,940.12  \$411,360.84  \$208,944.46 52,193.05 199.98 261,337.49 \$150,023.35   | Hts Report on Finances 19<br>4A5 A25                   | 53                       |              |
|--|--|--------------------------|--------------|
| NATURAL GAS SYSTEM STATEMENT OF OPERATIONS OCTOBER 1, 1952 TO SEPTEMBER 30, 1953  OPERATING REVENUES: Ges Seles  |  |                          |              |
| NATURAL GAS SYSTEM STATEMENT OF OPERATIONS OCTOBER 1, 1952 TO SEPTEMBER 30, 1953  OPERATING REVENUES: Ges Seles  |  |                          |              |
| OCTOBER 1, 1952 TO SEPTEMBER 30, 1953  OPERATING REVENUES: Ges Sales Equipment Rentals Reconnection Charges Linspection Charges Sundry Revenue OFERATING REVENUE DEDUCTIONS: Natural Cas Purchased Operating Expenses Supervating Revenue Deductions Nat Operating Revenue OTHER INCOME: Cash Discounts Earned Penalties on Delinquent Accounts Interest on Securities Owned Other Interest Revenues Total Other Income Gross Income Interest General Fund Bond Interest Coupon Expense Total Income Deductions NET INCOME DETAIL OF OFERATING EXPENSES: DISTRIBUTION EXPENSES Supervision: Salaries EXPENSES Supervision: Salaries Supervision: Salaries EXPENSES Supervision: Salaries Super     | CITY OF HUNTSVILL<br>NATURAL GAS S                     | E, ALABAMA<br>YSTEM      |              |
| Gas Sales  | STATEMENT OF OP  | ERATIONS                 |              |
| Equipment Rentals Reconnection Charges Inspection Charges Sundry Revenue Total Operating Revenues OPERATING REVENUE DEDUCTIONS: Natural Gas Purchased Operating Expenses Depreciation Total Operating Revenue Deductions Net Operating Revenue Deductions Net Operating Revenue OTHER INCOME: Cash Discounts Earned Penalties on Delinquent Accounts Interest on Securities Owned Other Income Gross Income INCOME DEDUCTIONS: Payments to General Fund Bond Interest Coupon Expense Total Income Deductions NET INCOME DETAIL OF OPERATING EXPENSES: DISTRIBUTION EXPENSES Supervision: Salaries Expenses Inspection: Salaries Expenses Maps and Records Telephone and Tolograms Other Distribution Office Expense Gasoline and Oil Repairs Repairs Repairs Repairs Repairs Repairs Repairs Repairs Resiline and Oil Depreciation Depreciation Depreciation Sundry Revenues Service Supervision: Spalaries Ly36.04 Ly37.44 Ly50.20 Ly37.49 Ly38.67 Ly38.67 Ly38.69 Ly39.55 Ly38.69 Ly39.57 Ly38.69 Ly39.57 Ly38.69 Ly39.57 Ly39.57 Ly38.69 Ly39.57 Ly     | OPERATING REVENUES:                                    |                          |              |
| Reconnection Charges Inspection Charges Sundry Revenue Total Operating Revenues OPERATING REVERUE DEDUCTIONS: Natural Gas Purchased Operating Expenses Depreciation Total Operating Revenue OPERATING REVERUE DEDUCTIONS: Natural Gas Purchased Operating Expenses Depreciation Total Operating Revenue DISTRIBUTION EXPENSES Maps and Records Telephone and Telegrams OPERATING EXPENSES OPERATING EXPENSES OPERATING EXPENSES Maps and Records Telephone and Telegrams OPERATING REVENUES OPERATING REVENSES OPERATING REVENSES OPERATING REVENSES OPERATING REVENSES Maps and Records Telephone and Telegrams OPERATING REVENSES OPERATING REVENSES OPERATING REVENSES Maps and Records Telephone and Telegrams OPERATION OFFICE EXPENSES OPERATION OFFICE REVENSES Maps and Records Telephone and Telegrams OPERATION OFFICE REVENSES OPERATION OFFICE REPENSES  MAPS and Records Telephone and Telegrams OPERATION OFFICE REPENSES OPERATION OFFICE REPENSES  MAPS and Records Telephone and Telegrams OPERATION OFFICE REPENSES  Maps and Records Telephone and Telegrams OPERATION OFFICE REPENSES  MAPS and Records Telephone and Telegrams OPERATION OFFICE REPENSES  Maps and Records Telephone and Oil Telephone Repenses  MOTOR EQUIPMENT EXPENSES Repairs Repairs Repairs Repairs Repairs Resoline and Oil Depreciation Telaicon Telai     |  | \$397,776.27<br>2.686.45 |              |
| Sundry Revenue Total Operating Revenues OPERATING REVENUE DEDUCTIONS: Natural Gas Purchased Operating Expenses Depreciation Total Operating Revenue Deductions Net Operating Revenue Deductions Net Operating Revenue OTHER INCOME: Cash Discounts Earned Fenalties on Delinquent Accounts Interest on Securities Owned Other Interest Revenues Total Other Income Gross Income INCOME DEDUCTIONS: Payments to General Fund Bond Interest Bond Interest Coupon Expense Total Income Deductions NET INCOME DETAIL OF OPERATING EXPENSES: DISTRIBUTION EXPENSES Supervision: Salaries Expenses Inspection: Salaries Expenses Maps and Records Telephone and Tolograms Other Distribution Office Expense OTOR EQUIPMENT EXPENSES Repairs Repairs Repairs Repairs Repairs Repairs Repairs Repairs Resoline and Oil Depreciation Sundry Expenses OTHER EQUIPMENT EXPENSES Repairs Resoline and Oil Depreciation Sundry Expenses OTHER EQUIPMENT EXPENSES Repairs Resoline and Oil Depreciation Sundry Expenses OTHER EQUIPMENT EXPENSES Repairs Resoline and Oil Depreciation Sundry Expenses OTHER EQUIPMENT EXPENSES Repairs Resoline and Oil Depreciation Sundry Expenses OTHER EQUIPMENT EXPENSES Repairs Resoline and Oil Depreciation Sundry Expenses OTHER EQUIPMENT EXPENSES Repairs Resoline and Oil Depreciation Sundry Expenses OTHER EQUIPMENT EXPENSES Repairs Resoline and Oil Depreciation Sundry Expenses OTHER EQUIPMENT EXPENSES Repairs Resoline and Oil Depreciation Sundry Expenses OTHER EQUIPMENT EXPENSES Repairs Resoline and Oil Depreciation Sundry Expenses OTHER Equipment Expenses   | Reconnection Charges                                   | 22.00                    |              |
| OPERATING REVENUE DEDUCTIONS:  Natural Gas Purchased Operating Expenses Depreciation Total Operating Revenue Deductions Net Operating Revenue Deductions Net Operating Revenue OTHER INCOME: Cash Discounts Earned Fenalties on Delinquent Accounts Interest on Securities Owned Other Interest Revenues Total Other Income Gross Income INCOME DEDUCTIONS: Payments to General Fund Bond Interest Coupon Expense Total Income Deductions NET INCOME DETAIL OF OPERATING EXPENSES: DISTRIBUTION EXPENSES Supervision: Salaries Expenses Inspection: Salaries Expenses Maps and Records Telephone and Tolograms Other Distribution Office Expense OTOR EQUIPMENT EXPENSES Repairs Repairs Repairs Repairs Repairs Repairs Resoline and Oil Depreciation Sundry Expenses OTHER EQUIPMENT EXPENSES Repairs Resoline and Oil Depreciation Sundry Expenses Repairs Resoline and Oil Depreciation Sundry Expenses OTHER EQUIPMENT EXPENSES Repairs Resoline and Oil Depreciation Sundry Expenses OTHER EQUIPMENT EXPENSES Repairs Resoline and Oil Depreciation Sundry Expenses OTHER EQUIPMENT EXPENSES Repairs Resoline and Oil Depreciation Sundry Expenses OTHER EQUIPMENT EXPENSES Repairs Resoline and Oil Depreciation Sundry Expenses OTHER EQUIPMENT EXPENSES Repairs Resoline Resolution Resolutio     | Sundry Revenue   | 6,940.12                 | 61.33 360 SL |
| Natural Gas Purchased  | OPERATING REVENUE DEDUCTIONS:                          |                          | 9411,300,04  |
| Depreciation Total Operating Revenue Doductions Net Operating Revenue  OTHER INCOME:  Cash Discounts Earned Fenalties on Delinquent Accounts Interest on Securities Owned Other Interest Revenues Total Other Income Gross Income  INCOME DEDUCTIONS: Payments to General Fund Bond Interest Coupon Expense Total Income Deductions NET INCOME DETAIL OF OPERATING EXPENSES: DISTRIBUTION EXPENSES Supervision: Salaries Expenses Maps and Records Telephone and Telegrams Other Distribution Office Expense  Maps and Records Telephone and Telegrams Other Distribution Office Expense  MOTOR EQUIPMENT EXPENSES Repairs Rep     | Natural Gas Purchased                                  |                          |              |
| Net Operating Revenue  OTHER INCOME:  Cash Discounts Earned Penalties on Delinquent Accounts Interest on Securities Owned Other Interest Revenues Total Other Income Gross Income  INCOME DEDUCTIONS: Payments to General Fund Bond Interest Bond Interest Coupon Expense Total Income Deductions  NET INCOME  DETAIL OF OPERATING EXPENSES: DISTRIBUTION EXPENSES Supervision: Salaries Expenses Inspection: Salaries Expenses Inspection: Salaries Supervision: Salaries Expenses Other Distribution Office Expense  Maps and Records Telephone and Telegrams Other Distribution Office Expense  MOTOR EQUIPMENT EXPENSES  Gasoline and Oil Repairs Superveicition Sundry Expenses Repairs Repairs Gasoline and Oil Depreciation      | Depreciation   | 199.98                   |              |
| Cash Discounts Earned Penalties on Delinquent Accounts Interest on Securities Owned Other Interest Revenues Other Interest Revenues Other Income Gross Income INCOME DEDUCTIONS: Payments to General Fund Bond Interest Bond Interest Coupon Expense Total Income Deductions NET INCOME DESTRIBUTION EXPENSES Supervision: Salaries Expenses Inspection: Salaries Expenses Inspection: Salaries Expenses Other Distribution Office Expense Other Distribution Office Expenses Other Distribution Office Expenses Other Distribution Office Expense Other Equipment Expenses Repairs Repairs Repairs Repairs Other Equipment Expenses Repairs Gasoline and Oil Depreciation Depreciation Other Equipment Expenses Other Equipment Expenses Other Equipment Expenses Repairs Gasoline and Oil Depreciation Other Equipment Expenses Other Distribution Office Other Equipment Expenses Other Equipm     | Net Operating Revenue Deductions                       |                          |              |
| Fenalties on Delinquent Accounts Interest on Securities Owned Other Interest Revenues Total Other Income Gross Income Gross Income Gross Income  INCOME DEDUCTIONS: Payments to General Fund Bond Interest Bond Interest Coupon Expense Total Income Deductions NET INCOME DETAIL OF OPERATING EXPENSES: DISTRIBUTION EXPENSES Supervision: Salaries Expenses Inspection: Salaries Expenses Inspection: Salaries Expenses Maps and Records Telephone and Tolograms Other Distribution Office Expense  MOTOR EQUIPMENT EXPENSES Gasoline and Oil Repairs Depreciation Sundry Expenses Repairs Gasoline and Oil Depreciation Category Depreciation Category Depreciation Category Depreciation Category Depreciation Category Category Depreciation Category Category Depreciation Category Catego     | OTHER INCOME:  |                          |              |
| Interest on Securities Owned Other Interest Revenues Total Other Interest Revenues Total Other Income Gross Income  INCOME DEDUCTIONS: Payments to General Fund Bond Interest Bond Interest Coupon Expense Total Income Deductions NET INCOME  DISTRIBUTION EXPENSES: DISTRIBUTION EXPENSES Supervision: Salaries Expenses Inspection: Salaries Expenses Inspection: Salaries Supervision Office Expenses  Maps and Records Telephone and Telegrams Other Distribution Office Expense  Gasoline and Oil Repairs Depreciation Sundry Expenses Repairs Gasoline and Oil Depreciation Sundry Expenses Repairs Gasoline and Oil Depreciation Sundry Expenses Gasoline and Oil Depreciation Depre     | Cash Discounts Earned Penalties on Delinouent Accounts | \$ 227.66                |              |
| ### ### ##############################   | Interest on Securities Owned                           | 495.12                   |              |
| INCOME DEDUCTIONS: Payments to General Fund Bond Interest Bond Interest Coupon Expense Total Income Deductions  NET INCOME  DESTRIBUTION EXPENSES: DISTRIBUTION OFFICE EXPENSES  Maps and Records Telephone and Tolograms Other Distribution Office Expense Other Distribution Office Expense  Gasoline and Oil Repairs Sundry Expenses  Maps Equipment Expenses  Maps and Records Telephone and Tolograms Other Distribution Office Expense  MOTOR EQUIPMENT EXPENSES  Gasoline and Oil Repairs Sundry Expenses  DISTRIBUTION OFFICE EXPENSES  As a decords Telephone and Tolograms Other Distribution Office Expense  MOTOR EQUIPMENT EXPENSES  Gasoline and Oil Repairs Sundry Expenses  DISTRIBUTION OFFICE EXPENSES  Gasoline and Oil Repairs Gasoline and Oil Depreciation  262.30 Gasoline and Oil Depreciation  262.30 Gasoline and Oil Depreciation  283.377  1,803.50  2,313.77  | Total Other Income                                     | 110.05                   | 4,393.67     |
| Payments to General Fund Bond Interest Bond Interest Coupon Expense Fotal Income Deductions  NET INCOME  DETAIL OF OPERATING EXPENSES: DISTRIBUTION EXPENSES  Supervision: Salaries Expenses Inspection: Salaries Expenses Inspection: Salaries Expenses  Maps and Records Telephone and Telegrams Other Distribution Office Expense  Gasoline and Oil Repairs Supervision Sundry Expenses  A1,205.15 B-70 B-70 B-70 B-70 B-70 B-70 B-70 B-70  |  |                          | \$154,417.02 |
| Bond Interest Coupon Expense Bond Interest Coupon Expense Bond Interest Coupon Expense Fotal Income Deductions  Fotal Income Deductions  Fotal Income Deductions  DETAIL OF OPERATING EXPENSES:  DISTRIBUTION EXPENSES Supervision: Salaries Expenses Inspection: Salaries Expenses Inspection: Salaries Expenses  Final Coupon Sexpenses  Application Office Expenses  Maps and Records Telephone and Telegrams Other Distribution Office Expense  FOTOR EQUIPMENT EXPENSES  Gasoline and Oil Repairs Sundry Expenses  Final Coupon Sundry Sundry Expenses  Final Coupon Sundry Sundry Expenses  Final Coupon Sundry Sundry Sundry Sundry Expenses  Final Coupon Sundry Sun     |  | \$ 16,920.00             |              |
| ### Action   ### A     | Bond Interest Coupon Expense                           | 43,724.17                |              |
| DETAIL OF OPERATING EXPENSES:  DISTRIBUTION EXPENSES  Supervision: Salaries  | Total Income Deductions                                |                          | 60,781.67    |
| Supervision: Salaries  |  |                          | \$ 93,635.35 |
| Supervision: Salaries  |  |                          |              |
| Inspection: Salaries 3,960.00 143.07 \$10,624.00 Expenses 143.07 \$10,624.00 Expenses 143.07 \$10,624.00 Expenses 143.07 \$10,624.00 Expenses 162.00 Expenses 162.00 Expenses 163.00 Expense 1 | Supervision: Salaries                                  | \$ 6,480.00              |              |
| Expenses 143.07 \$ 10,624.00  DISTRIBUTION OFFICE EXPENSES  Maps and Records   |  | 40.93                    |              |
| Maps and Records   36.20   564.65   5       |  |                          | \$ 10,624.00 |
| Telephone and Telegrams 564.65 Other Distribution Office Expense 8.70  ### OFFICE EQUIPMENT EXPENSES  Gasoline and Oil 4.305.15 Repairs 4.38.89 Depreciation 1.931.54 Sundry Expenses 8.7.90  #### OFFICE EQUIPMENT EXPENSES  Repairs 2.30 Gasoline and Oil 24.7.97 Depreciation 1.803.50 2.313.77   |  | \$ 36.20                 |              |
| ### TOTOR EQUIPMENT EXPENSES  Gasoline and 0il   | Telephone and Telegrams                                | 564.65                   | 600          |
| Gasoline and 0il \$ 1,205.15   |  |                          | 007.55       |
| Depreciation 1,931.54 87.90 3,663.48 STREET EQUIPMENT EXPENSES Quicken and Oil 247.97 Depreciation 1,803.50 2,313.77   | Gasoline and Oil                                       |                          |              |
| ### DEPTHER EQUIPMENT EXPENSES   Repairs   | Depreciation   | 1,931.54                 |              |
| Repairs  |  | 87.90                    | 3,663,48     |
| Depreciation 247.97<br>1,803.50 2,313.77   | Repairs  | \$ 262.30                |              |
|  |  | 247.97                   | 2,313.77     |
|  | (15)   |                          |              |

Names:

Natural Gas System Statement of Operations

**Places:** 

Huntsville, AL

**Types:** 

report

**Dates:** 

Finance Report, 1953 - Utilities and Services

Image 17 r04a05-25-000-0124 Contents Index About

| Hts. Report on Finances 14<br>4A5 A25                                 | 53                    |              |
|---|-----------------------|--------------|
| 113 (3  |                       |              |
|   |                       |              |
| OMUTED DESCRIPTION DESCRIPTION  |                       |              |
| OTHER DISTRIBUTION EXPENSES Lights, Water and Fuel                    | \$ 143.29             |              |
| Tools and Sundry Supplies<br>Sundry Expenses                          | 749.05<br>205.93      | \$ 1,098.27  |
| OPERATION OF METERS   |                       |              |
| Moving and Setting - Salaries   | \$ 2,730.54<br>414.69 | 3,145,23     |
| Sundry Expenses   | 44.07                 | 3,14,103     |
| MAINTENANCE<br>Salaries   | \$ 11,287.95          |              |
| Structures and Improvements   | 356.60<br>128.08      |              |
| Regulating Equipment<br>Services                                      | 324.24                |              |
| Meters  | 114.48                |              |
| House Regulators<br>Customer's Property                               | 1.65                  | 12,358.87    |
| Other Distribution Equipment  | 43.16                 | 12,350.01    |
| CUSTOMERS BILLING, ACCOUNTING AND COLLECTING                          |                       |              |
| Supervision - Salaries<br>Contracts and Orders - Salaries             | \$ 1,200.00           | 2,400.00     |
| METER READING AND COLLECTING  |                       |              |
| Salarios  | \$ 3,961.85           |              |
| Supplies<br>Expenses  | 56.25<br>9.90         | 4,030.00     |
| CUSTOMERS BILLING AND COLLECTING                                      |                       |              |
| Salaries<br>Address Plates and Bill Forms                             | \$ 1,500.00<br>282.63 |              |
| Postage   | 905.00                |              |
| Stationery and Printing<br>Sundry Supplies                            | 150.00                |              |
| Sundry Expenses Depreciation Office Equipment                         | 627.82                |              |
| Provision for Uncollectible Accounts<br>Rents, Lights, Water and Heat | 1,200.00              | 5,616.83     |
| GENERAL EXPENSES  |                       |              |
| Membership Fees<br>Auditing Expenses                                  | \$ 522.45             |              |
| Engineering Expenses  | 192.50                |              |
| Logal Expenses Traveling Expenses                                     | 392.37<br>3,256.58    |              |
| Bond Premiums and Insurance<br>Provision for Contingencies            | 1,000.02              |              |
| Injuries and Damages<br>Provision for Employees! Retirement           | 34.22<br>739.56       | 6,333.05     |
| Total Detail of Operating Expenses                                    | -                     | \$ 52,193.05 |
|   |                       |              |
| (16)  |                       |              |
|   |                       |              |

Names:

Natural Gas System Statement of

**Places:** 

Huntsville, AL

**Types:** 

report

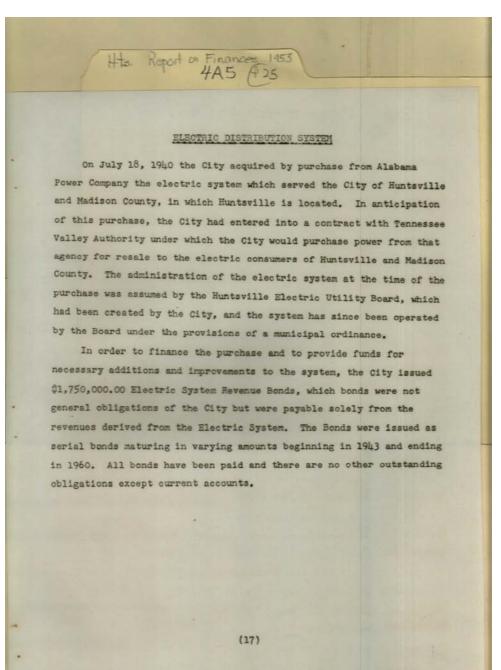
**Dates:** 

Sept 30, 1953

Operations

Finance Report, 1953 - Utilities and Services

Image 18 r04a05-25-000-0125 <u>Contents</u> <u>Index</u> <u>About</u>



Names:

Alabama Power Co.

Electric Distribution System Tennessee Valley Authority

Places:

Huntsville, AL

**Types:** 

report

**Dates:** 

Image 19 r04a05-25-000-0126 Contents Index About

| Hts. Report or  | Finances 1                      | 453         |            |                 |
|---|---------------------------------|-------------|------------|-----------------|
|   | 4A5 (925                        | 3           |            |                 |
|   |                                 |             |            |                 |
|   |                                 |             |            |                 |
| ATTI AD   | BALANCE SHEET                   | 2           |            |                 |
| CITY OF HU  | NTSVILLE ELECT<br>June 30, 1953 |             | METE       |                 |
|   | ASSETS                          |             |            |                 |
| PIXED ASSETS - et cost, less                              | reserves                        |             |            |                 |
| for depreciation and amorti<br>Electric plant in service  | \$4.845.390.2                   | 4           |            |                 |
| Construction work in progr<br>Less reserves for deprecia  | tion                            | 30 \$4,05   | 06,552.32  |                 |
| and retirement work in progress                           |                                 |             | 5,810.07   |                 |
| Electric plant sequisition                                |                                 |             | 70,742.25  |                 |
| adjustment<br>Less reserve for amortizat                  | \$825,572.0<br>ion 647,554.7    | 09<br>14 17 | 8,017.35   | \$3,768,759.60  |
| SPECIAL FUNDS   |                                 |             |            |                 |
| Renewal and replacement fun<br>Demand deposits - restrict |                                 |             |            |                 |
| additions to plant  |                                 |             |            | 168,648.41      |
| CASH FOR GENERAL USE<br>Demand Deposits                   | ê 100 180 d                     | 1           |            |                 |
| For Deposit<br>Working funds                              | \$ 190,180.9                    |             | 00,267.97  |                 |
| ACCOUNTS RECEIVABLE                                       |                                 |             | 3,500.00   | 203,767.97      |
| Electric consumers  | \$ 59,760.2                     | 25          |            |                 |
| Less Reserve<br>Merchandise, jobbing and                  | 5.024.5                         | 2 \$ 5      | 54,735.73  |                 |
| miscellaneous accounts Less reserve                       | \$ 5,419.8                      |             | 4,209.12   |                 |
| Rent receivable   |                                 |             | 3,552.72   | 62,497.57       |
| MATERIALS AND SUPPLIES - at                               | average cost                    | 0 10        | 7. 280 62  |                 |
| Electric Appliance repairs                                |                                 | Q 13        | 3,034.79   | 157,815.46      |
| DEFERRED CHARGES  |                                 |             | 2 21 7 7 7 |                 |
| Prepaid Insurance<br>Other work in progress               |                                 | *           | 3,045.63   | 3,369.20        |
|   |                                 |             |            | \$4,364,858.21  |
|   | LIABILITIES                     |             |            |                 |
| CURRENT LIABILITIES                                       |                                 |             | 11. 556 72 |                 |
| Trade Accounts payable<br>Consumers! deposits             |                                 | 10          | 14,556.73  |                 |
| Consumers advances for con<br>Other current liabilities   | istruction                      |             | 511.26     | \$ 119,966.38   |
| EARNED SURPLUS  |                                 |             |            | 4,244,891.83    |
| Unappropriated  |                                 |             |            | \$4,364,858.21  |
|   | (18)                            |             |            |                 |
|   |                                 |             |            | Art of the last |

Names:

City of Huntsville Electric System

**Places:** 

Huntsville, AL

**Types:** 

report

**Dates:** 

June 30, 1953

Balance Sheet

Finance Report, 1953 - Utilities and Services

Image 20 r04a05-25-000-0127 <u>Contents</u> <u>Index</u> <u>About</u>

| Hts. Report on Finances 1953 . 4A5 A25  |  |
|---|--|
| 4A5 (735  |  |
| STATEMENT OF INCOME<br>CITY OF HUNTSVILLE ELECTRIC SYSTEM<br>Year Ended June 30, 1953                         |  |
| Operating revenue: Residential or domostic sales Small commercial sales Lurge commercial and industrial sales | \$1,100,560.87<br>361,334.47<br>443,231,52             |
| Public street and highway lighting  | \$1,926,125.30<br>\$1,926,01                           |
| Consumers' forfeited discounts and pensities Miscellaneous electric revenues TOTAL OPERATING REVENUE          | 20,133.53<br>2,995.40<br>\$1,960,052.24                |
| Operating revenue deductions:<br>Purchased power<br>Transmission expenses<br>Distribution expenses:           | 792,786.65   |
| Operation Meintenance Miscellaneous Consumers! accounting and collecting expenses                             | 57,481,45<br>59,405,53<br>2,623,00<br>74,470,80        |
| Sales promotion expenses Administrative and general expenses TOTAL OPERATING EXPENSES                         | 26,462.32<br>43,739.30<br>\$1,057,062.45               |
| Depreciation Amortization of acquisition adjustments Tax equivalent   | 151,182.96<br>49,998.00<br>78,655.39<br>\$1,336,898.80 |
| TOTAL REVENUE DEDUCTIONS OPERATING INCOME Income deduction: Interest paid                                     | \$ 623,153.44<br>1,350.00                              |
| NET INCOME STATEMENT OF EARNED SURPLUS  | \$ 621,803.44  |
| CITY OF HUNTSVILLE ELECTRIC SYSTEM Year Ended June 30, 1953   |  |
| Unappropriated surplus: Balance at July 1, 1952 Add net income for the year                                   | \$3,623,088.39<br>621,803.44<br>\$h,2hh,891.83         |
| Balance at June 30, 1953  | 94,544,072107  |
| (19)  |  |
|   |  |

#### Names:

City of Huntsville Electric System

**Places:** 

Huntsville, AL

**Types:** 

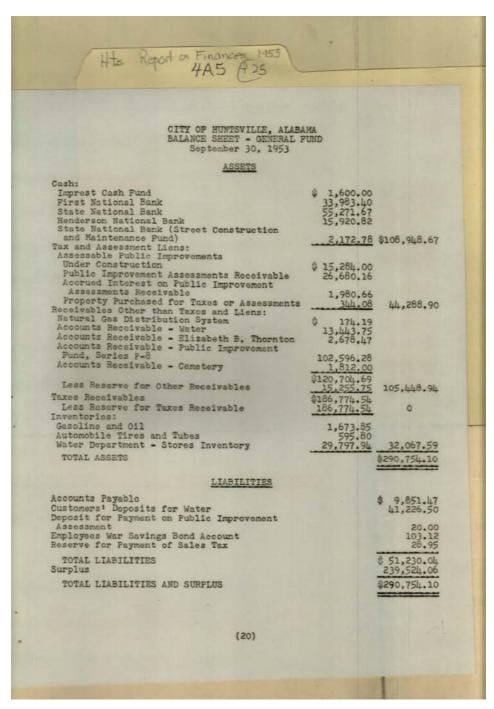
report

**Dates:** 

June 30, 1953

Balance Sheet

Image 21 r04a05-25-000-0128 <u>Contents</u> <u>Index</u> <u>About</u>



Names:

City of Huntsville Balance Sheet -

Darance 5

Huntsville, AL

**Types:** 

**Places:** 

report

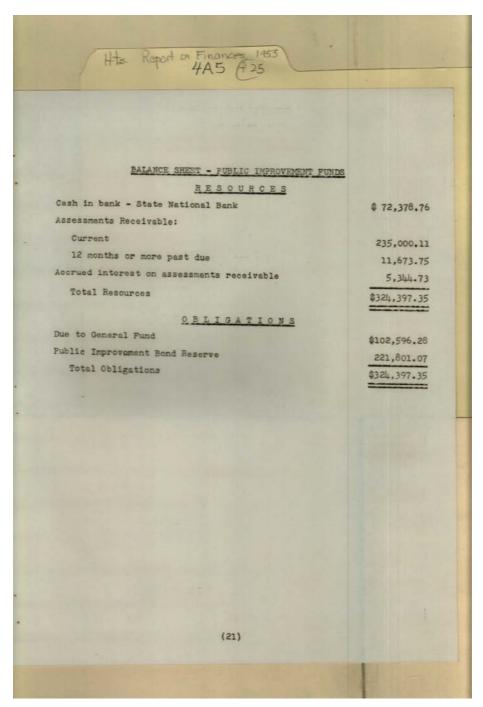
**Dates:** 

Sept 30, 1953

General Fund

Finance Report, 1953 - Utilities and Services

Image 22 r04a05-25-000-0129 <u>Contents</u> <u>Index</u> <u>About</u>



#### Names:

Public Improvement Funds

#### **Places:**

Huntsville, AL

#### **Types:**

report

#### **Dates:**

Image 23 r04a05-25-000-0130 Contents Index About

| Hts. Report on Finances 1453<br>4A5 A25       |              |
|---|--------------|
|   |              |
|   |              |
| BALANCE SHEET - SINKING FUNDS                 |              |
| RESOURCES                                     |              |
| Cash in bank - State National Bank            | \$ 16,104.26 |
| Ad Valorem taxes receivable                   | 105,127.70   |
| Property purchased for taxes or assessments   | 159.96       |
| Investments:                                  |              |
| City of Huntsville Series P-1 Refunding Bonds | 12,000.00    |
| City of Huntsville Series P-2 Refunding Bonds | 15,000.00    |
| City of Huntsville General Refunding Bonds    | 5,000.00     |
| City of Huntsville 2 1/4% School Bonds        | 13,000.00    |
| United States Savings Bonds - Sories F        | 143,445.50   |
| United States Savings Bonds - Series @        | 129,200.00   |
| United States 2 1/2% Treasury Bonds           | 40,000.00    |
| Accrued Interest on Series G Bonds            | 931.25       |
| Accrued Interest on 2 1/2% Treasury Bonds     | 291.67       |
| Accrued Interest on City of Huntsville Bonds  | 761.87       |
| Premium on City of Huntsville Bonds           | 5,026.30     |
| Total Resources                               | \$486,048.51 |
| OBLIGATIONS                                   |              |
| Sinking Fund Reserves                         | \$486,048.51 |
|   |              |
|   |              |
|   |              |
|   |              |
|   |              |
|   |              |
| (22)  |              |
| (22)  |              |

Names:

Sinking Funds

Places:

Huntsville, AL

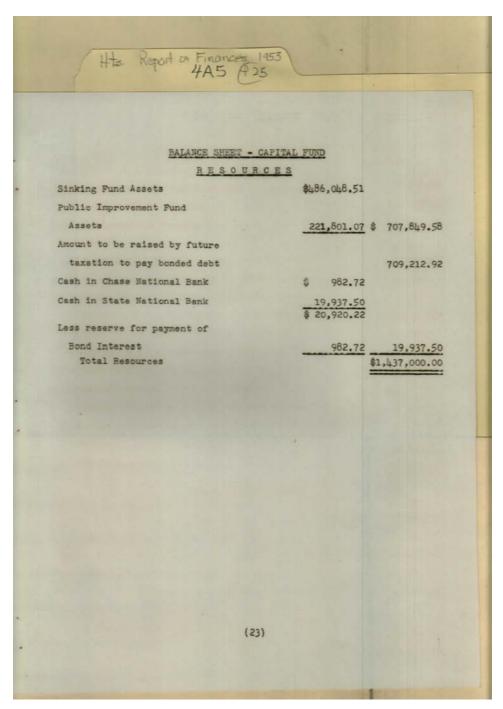
**Types:** 

report

**Dates:** 

Finance Report, 1953 - Utilities and Services

Image 24 r04a05-25-000-0131 <u>Contents</u> <u>Index</u> <u>About</u>



Names:

Capital Fund

Places:

Huntsville, AL

**Types:** 

report

**Dates:** 

Image 25 r04a05-25-000-0132 <u>Contents</u> <u>Index</u> <u>About</u>

| Hts. Report on Finances 1953<br>4A5 A25                          |                             |
|--|-----------------------------|
| PROPERTY ACCOUNTS<br>September 30, 1953                          | Book Value                  |
|  | 9-30-53                     |
| Gasoline Storage Equipment                                       | \$ 581.50                   |
| Clerk-Treasurer's Office Purniture and Fixtures                  | 24,984.13                   |
| Police Department Equipment                                      | 13,730.61                   |
| Parking Meters and Equipment                                     | 39,640.10                   |
| Fire Department Equipment  | 78,960.03                   |
| Street Department Equipment                                      | 120,648.84                  |
| Curb Market Lot and Building                                     | 3,332.40                    |
| Repair Shop Building and Equipment                               | 6,561.86                    |
| Church Street Community Center Real Estate and Buildi            | ing 10,000.00               |
| City Bern and Garages  | 18,895.97                   |
| Parks-Swimming Pool, Bath Houses, etc.                           | 58,914.23                   |
| City Hall Building and Equipment                                 | 96,764.94                   |
| Roal Estate:   |                             |
| Athletic Field   | 1,350.00                    |
| West Clinton Street Lot  | 2,085.35                    |
| Library  | 3,000.00                    |
| City Hall  | 10,000.00                   |
| City Barn  | 10,248.20                   |
| Air Port   | 15,000.00                   |
| Rhett - Fifth Avenue Property                                    | 24,500,00                   |
| Parks  | 105,693.46                  |
| Administrative Department  | 2,661.40                    |
| Water Works Plant and Distribution System                        | 1,330,381.46                |
| Furniture and Fixtures - Inspection Department                   | 3,066.25                    |
| Cometery   | 3,808.32                    |
| Burritt Health Center Building Total Investment in Property (24) | 14,000.00<br>\$1,998,809.05 |
| 1247   |                             |

Names:

Property Accounts

Places:

Huntsville, AL

**Types:** 

report

**Dates:** 

**Finance Report, 1953** - Utilities and Services Image 26 r04a05-25-000-0133 <u>Contents</u>

Contents <u>Index</u> **About** 

| Hts. Report on Finances 19<br>4A5 A25                                   | 33                                     |                        |
|---|--|------------------------|
|   |  |                        |
|   |  |                        |
| RECEIPTS AND EXPENI   | TTURES                                 |                        |
| General, Public Improvement, Sinki                                      |  | Funds                  |
| RECEIPTS  |  |                        |
| PROPERTY TAXES:   | 6144 002 60                            |                        |
| Ad Valorem Taxes<br>Electric System in lieu of Taxes                    | \$166,902.69<br>82,422.97<br>16,920.00 |                        |
| Gas System in lieu of Taxes<br>Huntsville Housing Authority in lieu     | 16,920.00                              |                        |
| of Taxes Taxes on Land Redeemed   | 15.93                                  | \$270,483.59           |
| LICENSES AND PERMITS:   | A                                      |                        |
| Alcoholic Beverage Licenses and Taxes                                   | \$131,064.96<br>194,041.37<br>3,332.50 |                        |
| Taxi-Cab Licenses and Permits<br>Building, Plumbing, Electric, Fire and | 20,595.05                              | 349,033.88             |
| Sign Permits  |  | 61,371.21              |
| PINES AND FORFEITURES   |  | 48,850.75              |
| PARKING METERS  |  | 5,008.06               |
| REPAIR SHOP CHARGES   |  | 22,103,59              |
| INTEREST AND CASH DISCOUNTS   |  |                        |
| STATE SHARED REVENUES: Gasoline Tax                                     | \$ 740.00                              |                        |
| Motor Vehicle Licenses<br>Financial Institution Excise Tax              | 23,700.21                              | 71. 21.2 1.6           |
| State Liquor Store Profits  | 39,210.93                              | 74,343.46              |
| RECOVERY OF ASSETS:<br>Rent of Property                                 | \$ 1,127.58                            |                        |
| Sale of Property<br>Accounts and Notes Receivable                       | 350.00<br>2,553.23                     |                        |
| Public Improvement Assessments<br>Land Redemption                       | 175,133.24                             |                        |
| Stores Inventory Adjustment   | 4,109.10                               | 183,689.96             |
| PUBLIC SERVICE INCOME<br>Water Department                               | \$346,044.98                           |                        |
| Sewer Service Charge  | 4,368.00                               | 261 887 1.8            |
| Cemetery Receipts   |  | 361,887.48<br>9,702.76 |
| PARKS AND PLAYGROUNDS   |  | ,,,,,,,,               |
|   |  |                        |
| (25)  |  |                        |
| (2)   |  |                        |

#### Names:

Receipts and Expenditures

#### **Places:**

Huntsville, AL

### **Types:**

report

#### **Dates:**

Finance Report, 1953 - Utilities and Services

Image 27 r04a05-25-000-0134 <u>Contents</u> <u>Index</u> <u>About</u>

| Hts. Report or Finances 195<br>4A5 A25   | 3   |  |
|--|---|--|
| SALE OF NEW BONDS ISSUED: Sale of Public Improvement Bonds Less Assessments Pledged CUSTOMERS DEPOSITS FOR WATER TRANSFER OF PUNDS TRANSFER OF ASSESSMENTS RECEIVABLE Less Cost Thereof TRANSFER OF ACCRUED INTEREST Less Adjustment of Interest OTHER RECEIPTS TOTAL RECEIPTS CASH BALANCE SEPTEMBER 30, 1952 TOTAL ACCOUNTABLE FOR | \$120,753.90<br>111,839.55<br>\$21,612.02<br>1,833.56<br>\$2,297.67<br>317.01 | \$ 8,914.35<br>5,524.42<br>137,673.54<br>19,778.46<br>1,980.66<br>1,277.25<br>\$1,561,623.42<br>118,687.09<br>\$1,680,310.51 |
| (26)   |   |  |

#### Names:

Sale of New Bonds Issued

#### **Places:**

Huntsville, AL

### **Types:**

report

#### **Dates:**

Image 28 r04a05-25-000-0135 <u>Contents</u> <u>Index</u> <u>About</u>

| EXPENDITURE  | <u>ss</u>                 |              |
|--|---------------------------|--------------|
| GENERAL GOVERNMENT: Administration                       | \$ 59,824.25              |              |
| City Hall Maintenance<br>Legal Advertisement             | 3,662.71<br>1,087.35      | \$ 64,574.31 |
| PROTECTION OF PERSONS AND PROPERTY:                      | 4229 F92 OF               |              |
| Police Department<br>Parking Meters                      | \$138,581.05<br>12,980.81 |              |
| Fire Department Inspection Services                      | 80,619.80<br>18,477.20    | 250,658.86   |
| HIGHWAYS AND STREETS:                                    |                           |              |
| Construction<br>Street Lighting                          | \$ 18,021.75<br>20,044.34 |              |
| Maintenance and Cleaning<br>Parkway Project              | 68,325.65                 | 109,866.21   |
| HEALTH AND SANITATION:                                   |                           | 207,000122   |
| Sewer Maintenance and Construction<br>Garbage Collection | \$ 7,487.52               |              |
| Huntsville Hospital<br>State Health Department           | 81,699.71<br>7,875.69     | 222 200 200  |
| The same of the same same same same same same same sam   | 16,0hh.07                 | 113,306.99   |
| EDUCATION:<br>Schools                                    | \$ 93,276.11              |              |
| Library  | 15,131,15                 | 108,407.26   |
| PUBLIC SERVICE: Water Department Expenses                | \$267,800.14              |              |
| Water Department Inventory<br>Air Port                   | 29,797.94                 |              |
| Cemetery   | 29,950.88                 | 330,364.59   |
| CONTRIBUTIONS:   |                           |              |
| Planning Commission<br>Employees Retirement System       | \$ 1,500.00               |              |
| Huntsville Y. M. C. A.<br>Board of Adjustment            | 1,200.00                  |              |
| Anti-Tuberculosis Association<br>Humane Society          | 175.16<br>819.00<br>56.25 |              |
| Others   | 2,781.91                  | 16,931.03    |
|  |                           |              |
|  |                           |              |
|  |                           |              |
| (27)   |                           |              |
| (27)   |                           |              |

Names:

Expenditures

Places:

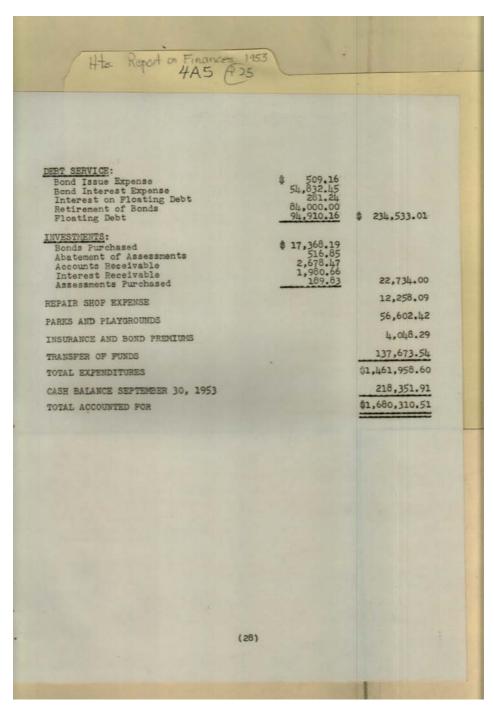
Huntsville, AL

**Types:** 

report

**Dates:** 

Image 29 r04a05-25-000-0136 Contents Index About



Names:

Expenditures

Places:

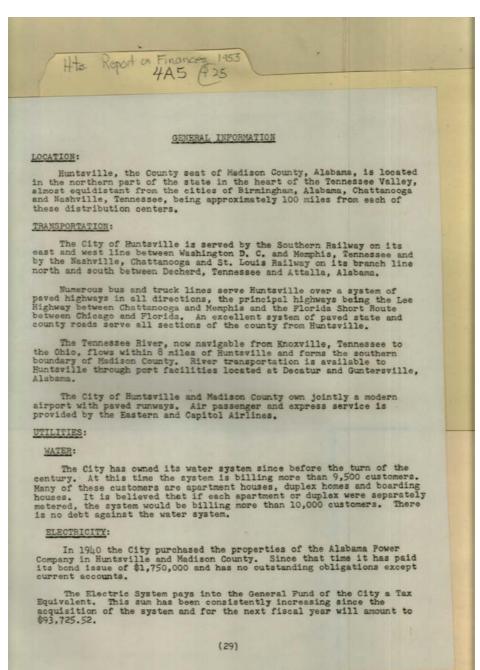
Huntsville, AL

**Types:** 

report

**Dates:** 

Image 30 r04a05-25-000-0137 Contents Index About



Names:

General Information

Places:

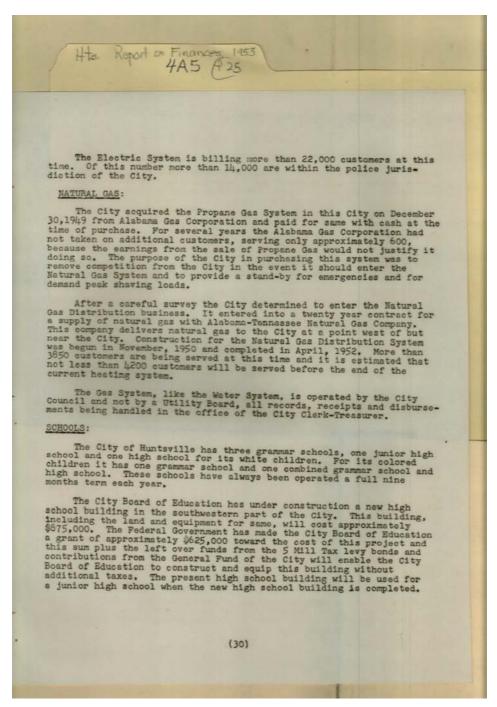
Huntsville, AL

Types:

report

**Dates:** 

Image 31 r04a05-25-000-0138 <u>Contents</u> <u>Index</u> <u>About</u>



Names:

General Information

Places:

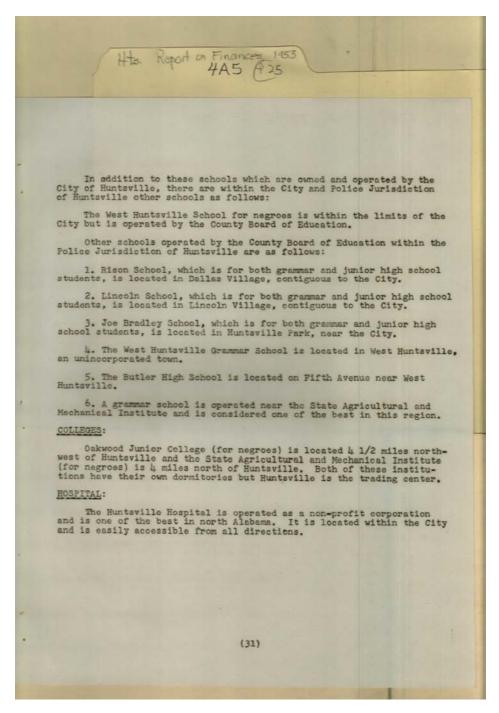
Huntsville, AL

Types:

report

**Dates:** 

Image 32 r04a05-25-000-0139 <u>Contents</u> <u>Index</u> <u>About</u>



Names:

General Information

Places:

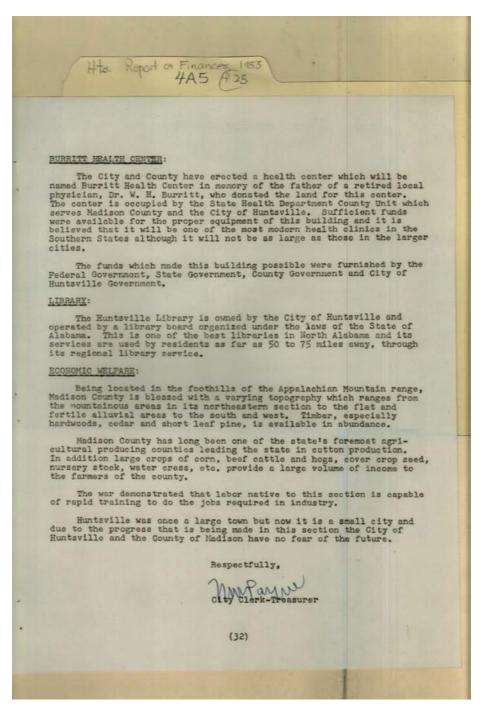
Huntsville, AL

Types:

report

**Dates:** 

Image 33 r04a05-25-000-0140 <u>Contents</u> <u>Index</u> <u>About</u>



Names:

General Information

Payne, N. M., City Clerk-Treasurer

Places:

Huntsville, AL

**Types:** 

report

**Dates:** 

## Series 4, Subseries A, Box 5, Folder 25 Frances Cabaniss Roberts Collection: Finance Report, 1953 - Utilities and Services Contents Index About

## **Table of Contents**

| <u>Image 1</u> (r04a05-25-000-0108) | <u>Image 10</u> (r04a05-25-000-0117) | Image 19 (r04a05-25-000-0126) | Image 28 (r04a05-25-000-0135) |
|-------------------------------------|--------------------------------------|-------------------------------|-------------------------------|
| <u>Image 2</u> (r04a05-25-000-0109) | Image 11 (r04a05-25-000-0118)        | Image 20 (r04a05-25-000-0127) | Image 29 (r04a05-25-000-0136) |
| <u>Image 3</u> (r04a05-25-000-0110) | <u>Image 12</u> (r04a05-25-000-0119) | Image 21 (r04a05-25-000-0128) | Image 30 (r04a05-25-000-0137) |
| <u>Image 4</u> (r04a05-25-000-0111) | Image 13 (r04a05-25-000-0120)        | Image 22 (r04a05-25-000-0129) | Image 31 (r04a05-25-000-0138) |
| <u>Image 5</u> (r04a05-25-000-0112) | Image 14 (r04a05-25-000-0121)        | Image 23 (r04a05-25-000-0130) | Image 32 (r04a05-25-000-0139) |
| <u>Image 6</u> (r04a05-25-000-0113) | <u>Image 15</u> (r04a05-25-000-0122) | Image 24 (r04a05-25-000-0131) | Image 33 (r04a05-25-000-0140) |
| <u>Image 7</u> (r04a05-25-000-0114) | Image 16 (r04a05-25-000-0123)        | Image 25 (r04a05-25-000-0132) | <b>Table of Contents</b>      |
| <u>Image 8</u> (r04a05-25-000-0115) | Image 17 (r04a05-25-000-0124)        | Image 26 (r04a05-25-000-0133) | Name & Place Index            |
| <u>Image 9</u> (r04a05-25-000-0116) | Image 18 (r04a05-25-000-0125)        | Image 27 (r04a05-25-000-0134) | <b>About the Collection</b>   |

Finance Report, 1953 - Utilities and Services

Contents Index About

### Name & Place Index

| Alabama Power Co. 18  | Mitchell, J. E., Jr. <u>1</u> , <u>3</u>             |
|---|--|
| Beoadway, John O. 1   | Natural Gas Balance Sheet 13, 14                     |
| Brown, William A. <u>1</u> , <u>3</u>   | Natural Gas System Construction Fund 12              |
| Bryant, Hall Blake 1, 3   | Natural Gas System Revenue Bonds 11                  |
| Capital Fund <u>24</u>  | Natural Gas System Statement of Operations 16, 17    |
| City of Huntsville Balance Sheet - General Fund 21  | Natural Gas System Utility Plant 15                  |
| City of Huntsville Electric System Balance Sheet 19, 20   | New Bonds Issued <u>10</u>                           |
| Electric Distribution System <u>18</u>  | Payne, N. M., City Clerk-Treasurer 33                |
| Eslick, R. L. <u>1</u> , <u>3</u>   | Payne, N. M. <u>1</u> , <u>3</u>                     |
| Expenditures 28, 29   | Price, W. J. <u>1</u> , <u>3</u>                     |
| General Information <u>30</u> , <u>31</u> , <u>32</u> , <u>33</u>   | Property Accounts <u>25</u>                          |
| General Serial Bond Maturity Schedule 7, 8  | Public Improvement Funds <u>22</u>                   |
| Goodson, Houston <u>1</u> , <u>3</u>  | Recapitulation of Bond Maturity Schedules 9          |
| Howard, C. D., Sr. <u>1</u> , <u>3</u>  | Receipts and Expenditures <u>26</u>                  |
| Huntsville, AL <u>1</u> , <u>2</u> , <u>3</u> , <u>4</u> , <u>5</u> , <u>6</u> , <u>7</u> , <u>8</u> , <u>9</u> , <u>10</u> , <u>11</u> , <u>12</u> , <u>13</u> , <u>14</u> , | Rodenhauser, John <u>1</u> , <u>3</u>                |
| 15, 16, 17, 18, 19, 20, 21, 22, 23, 24, 25, 26, 27, 28,   | Sale of New Bonds Issued <u>27</u>                   |
| <u>29, 30, 31, 32, 33</u>   | Searcy, R. B., Mayor <u>1</u> , <u>3</u>             |
| Huntsville, City of Bonded Debt <u>6</u>  | Sinking Funds <u>23</u>                              |
| Huntsville, City of Financial Report 1, 2, 3, 4   | Tennessee Valley Authority <u>18</u>                 |
| Huntsville, City of Taxes <u>5</u>  | Thornton, Vance J. $\underline{1}$ , $\underline{3}$ |
| Loftin, Gordon 1, 3   | Walker, Jimmy 1, 3                                   |

## **Frances Cabaniss Roberts Collection**

**Preferred Citation:** Frances Cabaniss Roberts Collection, Archives and Special Collections, M. Louis Salmon Library, University of Alabama in Huntsville, Huntsville, AL.

**Collection Scope and Content:** The Collection of 114 Linear ft. includes a total of 156 Archival Boxes. The Frances Cabaniss Roberts collection covers the historical records of the Cabaniss Roberts family. This collection contains extensive correspondence records of the Cabaniss Roberts family circa 1830 to 1930.

Archives/Special Collections Access Restrictions: None

Conditions Governing Use: This material may be protected under U. S. Copyright Law (Title 17, U.S. Code) which governs the making of photocopies or reproductions of copyrighted materials. You may use the digitized material for private study, scholarship, or research. Though the University of Alabama in Huntsville Archives and Special Collections has physical ownership of the material in its collections, in some cases we may not own the copyright to the material. It is the patron's obligation to determine and satisfy copyright restrictions when publishing or otherwise distributing materials found in our collections.

Provenance: Gift of Johanna Shields on October 28, 2006.



The UAH Archives and Special Collections M. Louis Salmon Library